UNIVERSITY OF ILLINOIS SYSTEM

POCKET FACTS

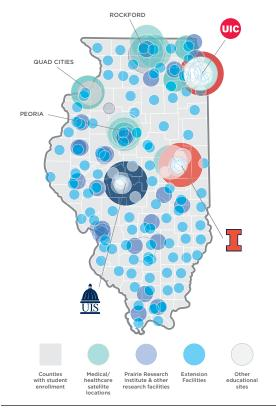
THE UNIVERSITY OF ILLINOIS SYSTEM

THE UNIVERSITY OF ILLINOIS SYSTEM is among the preeminent public university systems in the nation and the largest comprehensive system of higher education in Illinois.

Composed principally of its three best-in-class universities in Urbana-Champaign, Chicago, and Springfield, the U of I System is a powerhouse for education and discovery, and widely recognized as among the most innovative university systems in the world.

The U of I System boasts leading graduate and doctoral research centers, two medical schools, two law schools, world-class engineering and business colleges, top liberal arts colleges, an urban hospital system, regional health science campuses, and educational programs available to residents of all 102 Illinois counties.

In addition to its academic, research, public engagement, and healthcare missions, the U of I System is leading economic development efforts in the state of Illinois through unique partnerships such as the Illinois Innovation Network and the Discovery Partners Institute.



SYSTEM BY THE NUMBERS (FALL 2021)

| STSTEMBT THE NOMBERS (FALL 2021) | |
|----------------------------------|----------|
| Total Enrollment | 94,750 |
| Full-Time Equivalent Employees | |
| Faculty | 6,459 |
| Administrative and Professional | 7,382 |
| Support Staff | 12,937 |
| Graduate Assistant (headcount) | 9,825 |
| Degrees Awarded (2020-21) | 24,240 |
| Operating Budget* | \$7.18B |
| Separately Funded Research | \$997.4M |
| Living Alumni (Fall 2021) | 810,505 |
| Student Organizations | 1,323 |
| | |

Includes \$1.42 billion in payments made on behalf of the System for employee benefits and \$42.4 million for the Academic Facilities Maintenance Fund Assessment (AFMFA).

OF ALL ILLINOIS COLLEGE STUDENTS ATTENDING A PUBLIC UNIVERSITY ARE ENROLLED IN THE U OF I SYSTEM

IN 46

ILLINOIS JOBS CONNECTED TO THE U OF I SYSTEM

79%

GRADUATION RATE FOR THE SYSTEM: COMPARED TO THE NATIONAL AVERAGE OF 63%

94,000+

ANNUALLY

\$17.5B+

YEARLY CONTRIBUTION TO THE ILLINOIS ECONOMY

OF UNDERGRADS

ARE ILLINOIS

RESIDENTS

89%

\$1.6B

FIRST-YEAR RETENTION RATE

IN ANNUAL STUDENT AID AWARDED

\$1,000,000,000

TOTAL RESEARCH PORTFOLIO

TOP 25

REUTERS MOST INNOVATIVE UNIVERSITIES

BOARD OF TRUSTEES

Ramón Cepeda, Darien, 2027

Tami Craig Schilling, Okawville, 2027

Kareem Dale, Chicago, 2023

Donald J. Edwards (Chair), Chicago, 2025

Ricardo Estrada, Chicago, 2025

Patricia Brown Holmes, Chicago, 2025

Naomi D. Jakobsson, Urbana, 2023

Stuart C. King, Champaign, 2023

Sarah C. Phalen, Springfield, 2027

Members are listed with home city and date of term expiration. Three student trustees, one from each university, are elected by the student body to one-year terms. The governor serves as an ex-officio member.

LEADERSHIF

SYSTEM LEADERSHIP

Timothy L. Killeen, President

Avijit Ghosh, Interim Executive Vice President

and Vice President for Academic Affairs

Robert J. Jones, Chancellor/Vice President

University of Illinois Urbana-Champaign

Michael D. Amiridis, Chancellor/Vice President

University of Illinois Chicago

Karen M. Whitney, Interim Chancellor/Vice President

University of Illinois Springfield

Thomas R. Bearrows, University Counsel

Paul Ellinger, Interim Vice President, Chief Financial Officer and Comptroller

Gregory Knott, Secretary of the Board of Trustees and the University

Lester H. McKeever Jr., Treasurer of the Board of Trustees **Adrienne Nazon**, Vice President of External Relations

and Communications

Jay Walsh, Vice President of Economic Development and Innovation

OFFICER OF AFFILIATE ORGANIZATION

James H. Moore, Jr., President/CEO University of Illinois Foundation



Founded in 1867 as one of America's original land-grant institutions, the University of Illinois Urbana-Champaign is consistently ranked as one of the top public research universities in the U.S.

- 17 colleges & instructional units
- 250+ programs of study
- 800+ registered student organizations
- 21 NCAA Division I athletic teams

BY THE NUMBERS (FALL 2021)

| Full-Time Equivalent Employees | | | |
|---------------------------------|----------|--|--|
| Faculty | 3,252 | | |
| Administrative and Professional | 3,785 | | |
| Support Staff | 4,817 | | |
| Graduate Assistant (headcount) | 6,256 | | |
| Degrees Awarded (2020-21) | 14,442 | | |
| Operating Budget* | \$3.09B | | |
| Separately Funded Research | \$581.6M | | |


Includes \$568.5 million in payments made for employee benefits and \$23.9 million for the Academic Facilities Maintenance Fund Assessment (AFMFA).

| ENROLLMENT | Headcount | Percent |
|----------------------------------|-----------|---------|
| Total | 56,607 | |
| Undergraduate | 34,779 | 61.4% |
| Male | 18,808 | 54.1% |
| Female | 15,971 | 45.9% |
| Black | 2,090 | 6.0% |
| Hispanic | 4,794 | 13.8% |
| American Indian/Alaskan Native | 13 | 0.0% |
| Asian | 7,406 | 21.3% |
| Native Hawaiian/Pacific Islander | 13 | 0.0% |
| Two or more races | 1,281 | 3.7% |
| Graduate | 20,621 | 36.4% |
| Professional | 1,207 | 2.1% |
| Illinois Resident* | 31,658 | 55.9% |
| Non-Resident* | 13,427 | 23.7% |
| International† | 11,522 | 20.4% |
| | | |

For this purpose, residency is derived based on citizenship and the address at time of application/admission.

- * Illinois resident and non-resident are derived based on address at time of application/admission. Students classified as non-resident include students taking online courses from their home country.
- † International students are based on citizenship and are defined as those students in this country on a specific visa.





ENROLLMENT BY ACADEMIC UNIT (FALL 2021)

| College of Agricultural, Consumer & Environmental Sciences | 3,576 |
|--|--------|
| College of Applied Health Sciences | 2,566 |
| Gies College of Business | 9,831 |
| College of Education | 2,099 |
| The Grainger College of Engineering | 13,147 |
| College of Fine & Applied Arts | 2,479 |
| Division of General Studies | 2,437 |
| Graduate College | 23 |
| School of Information Sciences | 1,468 |
| School of Labor and Employment Relations | 308 |
| College of Law | 655 |
| College of Liberal Arts & Sciences | 14,725 |
| College of Media | 1,095 |
| Carle Illinois College of Medicine | 153 |
| School of Social Work | 764 |
| College of Veterinary Medicine | 633 |
| Center for Innovation in Teaching & Learning | 648 |

The University of Illinois Urbana-Champaign received the inaugural Research Response to Community Crisis Award from the Association of Public and Land-grant Universities for its COVID-19 SHIELD testing ecosystem.

Funded by a 10-year planned research investment, IBM and The Grainger College of Engineering at UIUC plan to launch a large-scale collaboration centered in the creation of the new IBM-Illinois Discovery Accelerator Institute.

The Urbana campus surpassed its fundraising goal a year ahead of schedule in the "With Illinois" campaign, recording nearly \$2.3 billion in gifts and commitments.



Led by the University of Illinois System in partnership with top regional and global research institutions, the Discovery Partners **Institute (DPI)** is a Chicago-based center,

focused on economic and workforce development. DPI does three things: talent development for high-demand tech jobs; applied research and development; and strengthening the city's tech ecosystem.

DPI helps retain the students we've educated, makes our current workforce more skilled and diversifies our tech talent pipeline, with an international focus on reaching underrepresented and underserved populations.

In a second round of R&D seed grants, DPI awarded more than \$1.5 million in funding to 12 research teams from the U of I System and additional partner universities. Each team will receive \$125,000 to start the journey to economic and societal impact.



The Illinois Innovation Network (IIN) links universities, communities, and industry to drive innovation

and economic development throughout the state.

IIN announced its first group of innovation award winners at the Illinois State Fair's Tech Prairie STEAM Expo, recognizing individuals from the IIN's 15 hubs who have made key advances in research, technology commercialization and education. Innovators were honored for developments in the diagnosis and treatment of diseases of the eve: robots that measure critical plant traits; converting biomass, coal and other substances into high-value chemicals and liquid fuels; more functional, touchsensitive prosthetics; COVID-19 testing; and next-generation battery technology.





The University of Illinois Chicago is the city's only public research university and is one of the most ethnically and culturally diverse college campuses nationwide.

- 16 colleges and instructional units
- 260+ programs of study
- 450+ registered student organizations
- 18 NCAA Division I athletic teams

BY THE NUMBERS (FALL 2021)

| Full-Time Equivalent Employees | | | |
|---------------------------------|----------|--|--|
| Faculty | 2,962 | | |
| Administrative and Professional | 2,899 | | |
| Support Staff | 7,408 | | |
| Graduate Assistant (headcount) | 3,307 | | |
| Degrees Awarded (2020-21) | 8,715 | | |
| Operating Budget* | \$3.64B | | |
| Separately Funded Research | \$394.3M | | |

Includes \$766.5 million in payments made for employee benefits and \$17.5 million for the Academic Facilities Maintenance Fund Assessment (AFMFA).

| ENROLLMENT | Headcount | Percent |
|----------------------------------|-----------|---------|
| Total | 34,199 | |
| Undergraduate | 22,279 | 65.1% |
| Male | 10,437 | 46.8% |
| Female | 11,842 | 53.2% |
| Black | 1,654 | 7.4% |
| Hispanic | 7,837 | 35.2% |
| American Indian/Alaskan Native | 7 | 0.0% |
| Asian | 4,650 | 20.9% |
| Native Hawaiian/Pacific Islander | 4 | 0.0% |
| Two or more races | 657 | 2.9% |
| Graduate | 7,850 | 23.0% |
| Professional | 4,070 | 11.9% |
| Illinois Resident* | 27,834 | 81.4% |
| Non-Resident* | 2,475 | 7.2% |
| International† | 3,890 | 11.4% |

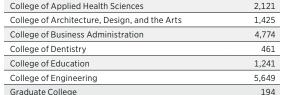
For this purpose, residency is derived based on citizenship and the address at time of application/admission.

Illinois resident and non-resident are derived based on address at time of application/admission.

[†] International students are based on citizenship and are defined as those students in this country on a specific visa.







| School of Law | 1,032 |
|--------------------------------------|--------|
| College of Liberal Arts and Sciences | 11,182 |
| College of Medicine | |

| ٠. | ollogo of Nursing | 1 E01 |
|----|-------------------|-------|
| | Urbana-Champaign | 12 |
| | Rockford | 252 |
| | Peoria | 251 |
| | Chicago | 1,003 |

| College of Nursing | 1,591 |
|--|-------|
| College of Pharmacy | 855 |
| School of Public Health | 988 |
| Jane Addams College of Social Work | 491 |
| College of Urban Planning and Public Affairs | 531 |
| Extended Campus | 146 |

The University of Illinois Chicago broke ground on a new, 135.000-square-foot Computer Design Research and Learning Center.

UIC received a \$40 million donation from philanthropist and novelist MacKenzie Scott, the largest gift from an individual in school history, which will be used to create a Student Success Fund.

We Are Men, a program at UIC's Jane Addams College of Social Work, is on a mission to break down stereotypes of who young Black men are and of what they are capable.





Dedicated to the pursuit of health equity, UI Health provides comprehensive care, education, and research to foster healthy

communities throughout Illinois and train the next generations of healthcare leaders.

UI Health is an academic health enterprise that comprises the clinical services of the University of Illinois Hospital & Clinics and the seven UIC health science colleges. By delivering high-quality care for all, while providing access for our patients to innovative education and translational research, UI Health improves the health and well-being for the state of Illinois and beyond.

- More than 40 care locations throughout the state, including a 462-bed hospital, 26 outpatient clinics, and 14 federally qualified Mile Square Health Centers
- 17,325 inpatient discharges
- 508,343 outpatient clinic visits
- 1,100 physicians/advanced practitioners
- 41,412 emergency department visits
- 1,769 deliveries

UI Health opened a community vaccination site at UIC's Credit Union 1 Arena in February and distributed 23 percent of all COVID-19 vaccine doses given in Chicago in its first day.

UI Health was selected as the first health system in Chicago to receive funding from Blue Cross Blue Shield Illinois as part of a new pilot program aimed at improving health equity.

UI Health performed more kidney, kidney/pancreas and pancreas transplants in 2020 than any other major medical center in the Chicago metropolitan area.



UNIVERSITY OF ILLINOIS SPRINGFIELD | uis.edu

The University of Illinois Springfield is a regional university that emphasizes liberal arts and

recently announced the formation of three new schools of Education, Public Management and Policy, and Politics and International Affairs.

- 4 academic colleges
- 49 bachelor's and 52 master's degrees offered
- 70+ registered student organizations
- 15 NCAA Division II athletic teams

BY THE NUMBERS (FALL 2021)

| Full-Time Equivalent Employees | |
|---------------------------------|-----------|
| Faculty | 235 |
| Administrative and Professional | 194 |
| Support Staff | 305 |
| Graduate Assistant (headcount) | 252 |
| Degrees Awarded (2020-21) | 1,083 |
| Operating Budget* | \$122.29M |
| Separately Funded Research | \$18.5M |
| | |

Includes \$31.8 million in payments made for employee benefits and \$930,000 for the Academic Facilities Maintenance Fund Assessment (AFMFA).

| ENROLLMENT | Headcount | Percent |
|----------------------------------|-----------|---------|
| Total | 3,944 | |
| Undergraduate | 2,503 | 63.5% |
| Male | 1,172 | 46.8% |
| Female | 1,331 | 53.2% |
| Black | 335 | 13.4% |
| Hispanic | 273 | 10.9% |
| American Indian/Alaskan Native | 5 | 0.2% |
| Asian | 95 | 3.8% |
| Native Hawaiian/Pacific Islander | 3 | 0.1% |
| Two or more races | 84 | 3.4% |
| Graduate | 1,441 | 36.5% |
| Illinois Resident* | 3,071 | 77.9% |
| Non-Resident* | 601 | 15.2% |
| International† | 272 | 6.9% |

For this purpose, residency is derived based on citizenship and the address at time of application/admission.



ENROLLMENT BY ACADEMIC UNIT (FALL 2021)

| College of Business & Management | 846 |
|--|-------|
| College of Education and Human Services | 368 |
| College of Liberal Arts and Sciences | 1,748 |
| College of Public Affairs and Administration | 772 |
| Non-degree Seeking/Undecided | 210 |

The University of Illinois Springfield is ranked the **top public regional university in Illinois** and the fourth best public university in the Midwest regional category for a second year in a row by U.S. News & World Report.

UIS held a virtual grand opening for the new **Center for Lincoln Studies**. The Center is a national base for scholarship, teaching and public history about Lincoln's life, leadership and legacy.



^{*} Illinois resident and non-resident are derived based on address at time of

[†] International students are based on citizenship and are defined as those students in this country on a specific visa.

The total FY 2022 operating budget* for the University of Illinois System is \$7.18 billion.

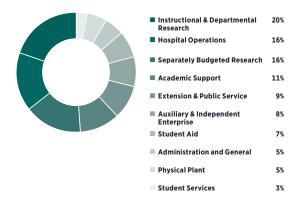
WHERE DOES THE MONEY COME FROM?

SYSTEM FINANCIALS | 2021-2022



e.g. nospitai & medicai services pian

HOW IS THE MONEY SPENT?



^{*} Includes \$1.42 billion in payments made on behalf of the System for employee benefits and \$42.4 million for the Academic Facilities Maintenance Fund Assessment (AFMFA).

| | UIUC | UIC | UIS |
|-----------------------|----------|----------|---------|
| Undergraduate Tuition | \$12,254 | \$10,776 | \$9,503 |
| Graduate Tuition | \$13,176 | \$11,870 | \$7,974 |
| Mandatory Fees | \$4,612 | \$4,762 | \$4,320 |
| On-campus Housing | \$11,392 | \$11,833 | \$9,760 |

Rates shown are base, in-state, two-semester rates for entering undergraduate and graduate students. Out-of-state, international, professional, and specific programmatic rates vary. Mandatory fees may vary by program and level. Housing rates vary based on room capacity and meal plans. For detailed information, visit the registrar websites at each university.

AFFORDABILITY

The U of I System is committed to holding the line on tuition and fulfilling its land-grant mission of access and affordability. Offering more grants and scholarships, our three universities are committed to widening doors of opportunity to more talented students.

THE ILLINOIS GUARANTEE

Incoming undergraduate students enrolled in a baccalaureate degree program, including transfer students, receive a four-year guaranteed lock on tuition rates.

AIM HIGH

High-achieving Illinois high school students have the opportunity to have tuition covered at each of the U of I System's three universities through a combination of state and university funds under the AIM HIGH program.


ILLINOIS COMMITMENT

A financial-aid program at Urbana-Champaign for qualified in-state students covers tuition and fees for those whose family income is less than \$67,100 a year.

UIC OPPORTUNITY GRANT

The UIC Opportunity Grant provides up to \$3,700 in funding for Illinois resident undergraduates with demonstrated financial need.

² e.g. bookstores, housing



56.2% IS "GIFT" AID: SCHOLARSHIPS, GRANTS, FELLOWSHIPS, TUITION AND FEE WAIVERS

THROUGH EMPLOYMENT & LOANS

229,562 AWARDS TO STUDENTS

\$231M ST

STUDENT EARNINGS FROM UNIVERSITY-RELATED JOBS

PRIVATE GIVING

FISCAL YEAR 2021

\$400.2 MILLION

GIFT INCOME JULY 1, 2015 TO JUNE 30, 2021

SEPARATE 44,060

ADMISSIONS

Urbana-Champaign

Office of Admissions and Records, MC-061 901 W. Illinois St., Urbana, IL 61801 217-333-0302 | admissions.illinois.edu

Chicago

Office of Admissions and Records, MC-018 1200 W. Harrison St., Ste. 1100, Chicago, IL 60607 312-996-4350 | admissions.uic.edu

Springfield

Office of Admissions and Records, MS UHB 1080 One University Plaza, Springfield, IL 62703 217-206-4847 | uis.edu/admissions

AFFILIATES

University of Illinois Alumni Association

601 S. Lincoln Ave., Urbana, IL 61801 217-333-1471 | uiaa.org

University of Illinois Chicago Alumni Association

601 S. Morgan St., 2503 University Hall, Chicago, IL 60607 312-413-8272 | advance.uic.edu/alumni-association

University of Illinois Springfield Alumni Relations

One University Plaza, Springfield, IL 62703 217-206-6600 | uis.edu/advancement

University of Illinois Foundation

1305 W. Green St., Urbana, IL 61801 217-333-2962 | uif.uillinois.edu

Pocket Facts is produced by the System Office for University Relations. Data is provided by the System Office for Planning and Budgeting. Photos courtesy of each university.

For additional copies or alternative formats, email infosource@uillinois.edu.



THREE UNIVERSITIES. ONE SYSTEM. ALTOGETHER EXTRAORDINARY.

ILLINOIS.EDU







